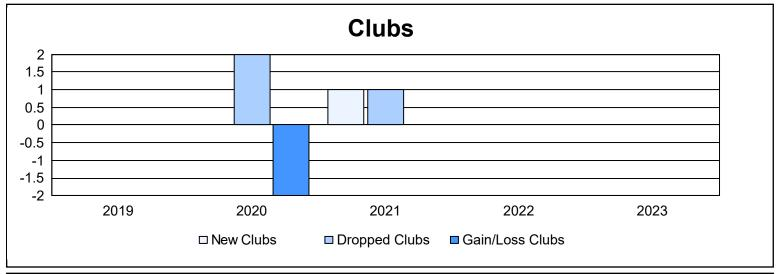
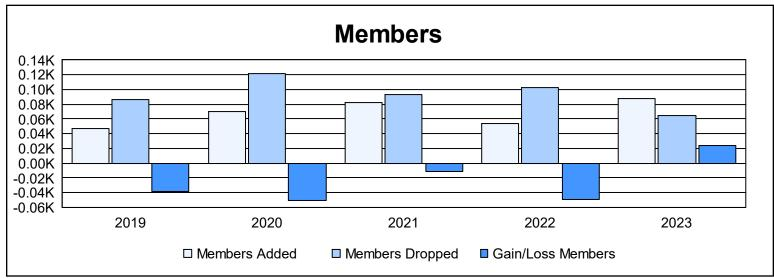
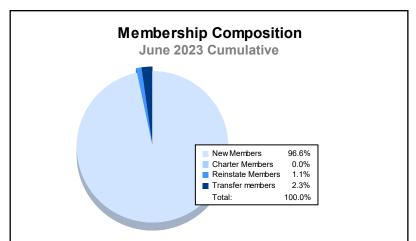
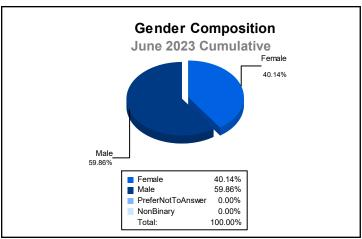
District 20 E2 As of June 2023 Cumulative

Year	New Clubs	Dropped Clubs	Gain/ Loss Clubs	New Members	Charter Members	Reinstate Members	Transfer Members	Total Member Added	Total Members Dropped	Gain/ Loss Members
2018-2019	0	0	0	41	0	3	3	47	86	-39
2019-2020	0	2	-2	61	0	1	8	70	121	-51
2020-2021	1	1	0	53	21	7	1	82	93	-11
2021-2022	0	0	0	50	0	3	1	54	103	-49
2022-2023	0	0	0	85	0	1	2	88	64	24
Average	0	1	0	58	4	3	3	68	93	-25









MBR0065 Page 2 of 2 10/6/2023 2:52:13PM